LANDSCAPE LUMINARIES



Thiro

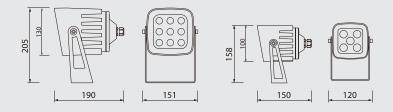
Key features


- The body is made from die-cast aluminum with super white tempered glass, featuring a special shape design available in two size options.
- Optics with a PC lens provide high visual comfort and effective anti-glare, with multiple light distribution options.
- Equipped with high-quality LED chips and ON-OFF, DALI, DMX, and RGBW programming options.
- Coated with anti-ultraviolet pure polyester powder paint, offering corrosion resistance for over 1000 hours.
- Ensures no photo-biological risk, in accordance with EN 62471:2008.
- All external screws are made from 304 stainless steel.

Technical Data


Code	Power	LED Qty	Optics	Weight
Thiro-LED-25	25W	9	TP15/TP25/ TP40/TP60	8.0
Thiro-LED-25-RGBW	25W	9	TP15/TP25/ TP40/TP60	8.0
Thiro-LED-15	15W	5	TP15/TP25/ TP40/TP60	4.5
Thiro-LED-15-RGBW	15W	5	TP15/TP25/ TP40/TP60	4.5

Dimensions





Accesories Thiro & Thivo



Spike

Anchor Bolts